

Darwin CMS Feature Guide

15 July 2011

Version: 1.00

Contents

Feature Summary
Standard Product Modules
Screen-Shots

Contact support@darwinconsultants.co.uk
[t] +44(0)1273 325315



Feature Summary

Overview

Darwin CMS is an easy-to-use, easy-to-learn system that is fully integrated with your website. It utilises the most up-to-date Microsoft technologies (ASP.NET 2.0 and SQL Server) to power your website in a fast, effective and robust manner. The focus of our CMS is on the end business user – you should find it simple to navigate around the system and easy to find and update the content you want to manage.

A summary of the features supported by OnSite is shown below. If required, we can provide a more comprehensive guide or demonstration of the system.

Feature	Description
reactive	·
Easy-to-Use	 Darwin CMS has been designed with end-users in mind
	The comprehensive features available within your site are shielded by an easy-to-learn, easy-to-use
	interface
	Pages and Page Text
	Documents
	News Stories
	Announcements
	• Events
	Images
Support for Key Modules	'Contact Us' Forms
	• Surveys
	Custom XML Data Feeds and Transformations
	• Galleries
	Keyword Searches
	• Forums
	Vision Modules
Content Approval Workflow	User Role hierarchy to support content entry and approval (Editor/Approver/Administrator)
	Content status workflow (Draft/Approved/Live)
	 Ability to schedule publish/un-publish dates for approved content
	Full change history by user
Page Templates	Site consistency is maintained through the application of Page templates
	Improved efficiency in generating new content



	Rapid publishing times for new content
Integrated Security	Administrator-controlled user security
	Role-based
	Automatic tracking of all user-activity
'Open' and Customisable	 Easy to extend in order to support custom modules and manage their content using the same easy-to- use interface
	Structured object model and database design enable easy integration with other business-critical systems
Multi-Site Support	Support multiple websites within the same content management environment. If you run several Internet sites, have specific micro-sites or want to manage your Intranet along with your public site, OnSiteCMS makes that easy for you
Reliable Technical Platform	ASP.NET/SQL Server-based technologies used throughout



Standard Product Modules

Content Modules

As part of the standard product solution, the following types of content can be implemented and managed using Darwin CMS.

Module Type	Details
Pages	Add new Pages to your site, modify, hide and delete existing Pages.
Page Text Modules	Create and manage the text modules to be used within the Pages on your site.
Documents and Document Modules	Upload physical Documents and assign them to display modules for use within the Pages on your site.
News Stories	Create and manage the News Story articles to be displayed within the Pages on your site.
News Modules	Create and manage the News modules that are to retrieve and display News Stories within your site.
News Modules	Configure each module to retrieve RSS news story feeds or display lists of stories written using the News Story CMS feature.
Announcements	Create and manage the announcements and calls to action that are to be displayed within your site.
Blogs	Create and manage Blogs, allow anonymous or registered users to comment, create moderated or un-moderated blogs.
Images	Upload physical images and assign them to display modules for use within the Pages on your site.
Galleries	Display galleries of Images and easily configure the way in which they are displayed on your pages. Include random selections and rotating images based on your various collections.
Contact Forms	Create and manage the 'Contact Us'-style forms that will be displayed within your site.
Contact i offis	Collect and manage the feedback that is received from each form as part of your CRM procedures.
Surveys	Create and publish any number of user surveys for use throughout your site. Archive surveys and review the results of each as they are completed.
Events	Create and publish lists of Events across your site. Allow Events to be automatically published and archived using control dates. Display Events



	in a Calendar.
Keyword Searches	Create customised search and results listings to help add intelligent modules to your site.
Forums	Create and manage user forums. All standard forum functionality is supported, including groups, users, multiple forums, threads, posts and full moderation features.
Transforms	Present your external system data using integrated transform modules. Each transform module can retrieve data (such as XML or RSS feeds) from your server and present it using fully-featured styling and configuration.
Vision Modules	Integrate your video and sound content with our Vision Platform solution. Present lists of content and play out each media item using our integrated Flash and Windows Media players.

Administering the CMS

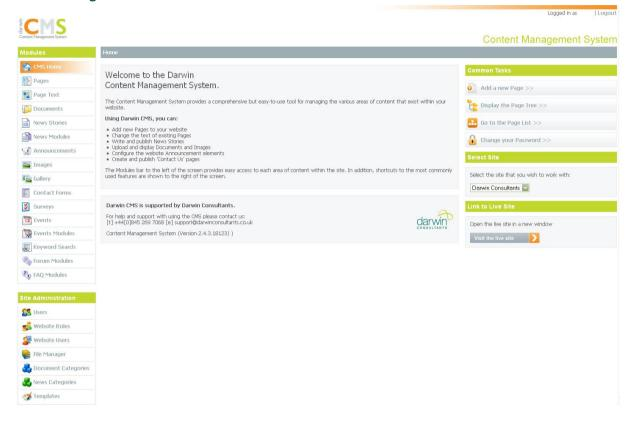
In order to configure the security and behaviour of the CMS, the following features are available.

Feature	Details
Users and Security	Manage the list of users who are to be permitted access to the CMS and configure the permissions they will have when using the system.
Website Roles and Users	Manage the public users who are registered with your site. Specify the various roles that each registered user can be assigned and control the specific content that each role is permitted to view.
Files and Folders	Upload physical files (documents, images etc) to the site and manage the folders in which they are stored.
Reference Data Maintenance	Configure the way in which your Documents and News Stories are categorised through the maintenance of Category lookup lists.
Page Templates	Create and manage individual Page templates to help you work more effectively and consistently as you write content for your site.



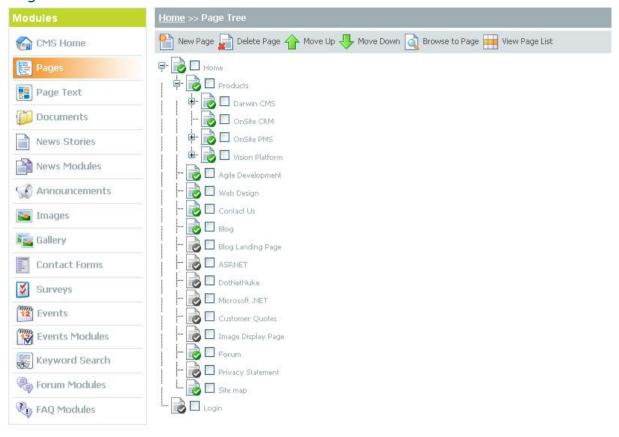
Screen-Shots

Home Page





Page Tree





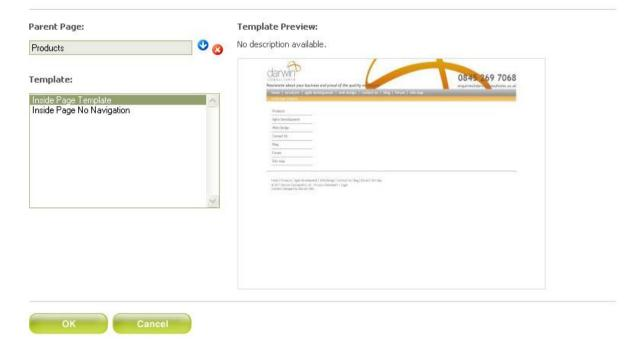
Page Templates

<u>Home</u> >> <u>Page Tree</u> >> New Page Template Selection

New Page Template Selection

Select a parent and template for your new page. The list of available templates will depend upon the parent you select.

Each template includes a different combination of modules and is intended for use at specific levels and channels within the site. Choose the template that most closely matches the type of page you want to create and click OK to proceed.



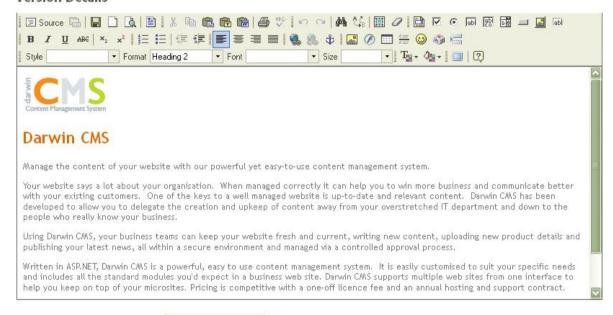


Page Text Editor

Home >> Page Text >> Edit Page Text

Module Title: CMS Systems

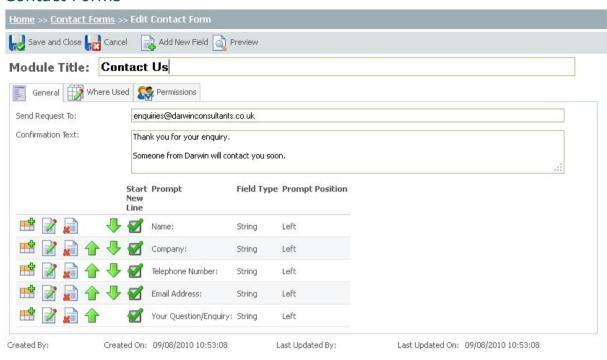
Version Details





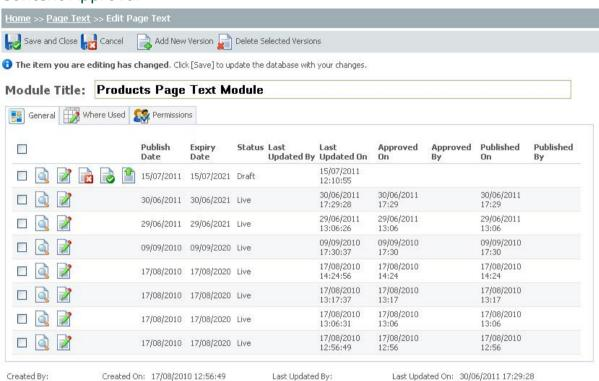


Contact Forms





Content Approval



Version 1.00 15 July 2011 Screen-Shots